


# 65. Rwanda 47.50

Population 14.0 million
Area (km²) 26.3 thousand
GDP per capita (\$) 3.4 thousand

65<sup>th</sup> National Cyber Security Index ||||||||||||| 48 %
N/A Global Cybersecurity Index ||||||||||||||| 98 %
118<sup>th</sup> E-Government Development Index |||||||||||||||| 58 %
91<sup>st</sup> Network Readiness Index |||||||||||||||| 43 %

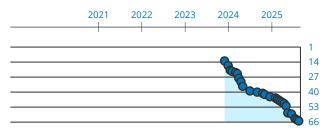
### NCSI DEVELOPMENT TIMELINE



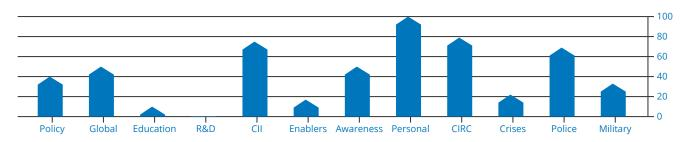
### **RANKING TIMELINE**

0

0



### NCSI FULFILMENT PERCENTAGE



### STRATEGIC CYBERSECURITY INDICATORS

### 1. CYBERSECURITY POLICY

- 1.1. High-level cybersecurity leadership
- 1.2. Cybersecurity policy development
- 1.3. Cybersecurity policy coordination
- 1.4. National cybersecurity strategy
- 1.5. National cybersecurity strategy action plan

# 6 (40%) 0 3 0 3

3

3

2

### 2. GLOBAL CYBERSECURITY CONTRIBUTION

- 2.1. Cyber diplomacy engagements
- 2.2. Commitment to international law in cyberspace
- 2.3. Contribution to international capacity building in cybersecurity

## (50%) 3 0 1

### 3. EDUCATION AND PROFESSIONAL DEVELOPMENT

- 3.1. Cyber safety competencies in primary education
- 3.2. Cyber safety competencies in secondary education
- 3.3. Undergraduate cybersecurity education
- 3.4. Graduate cybersecurity education
- 3.5. Association of cybersecurity professionals

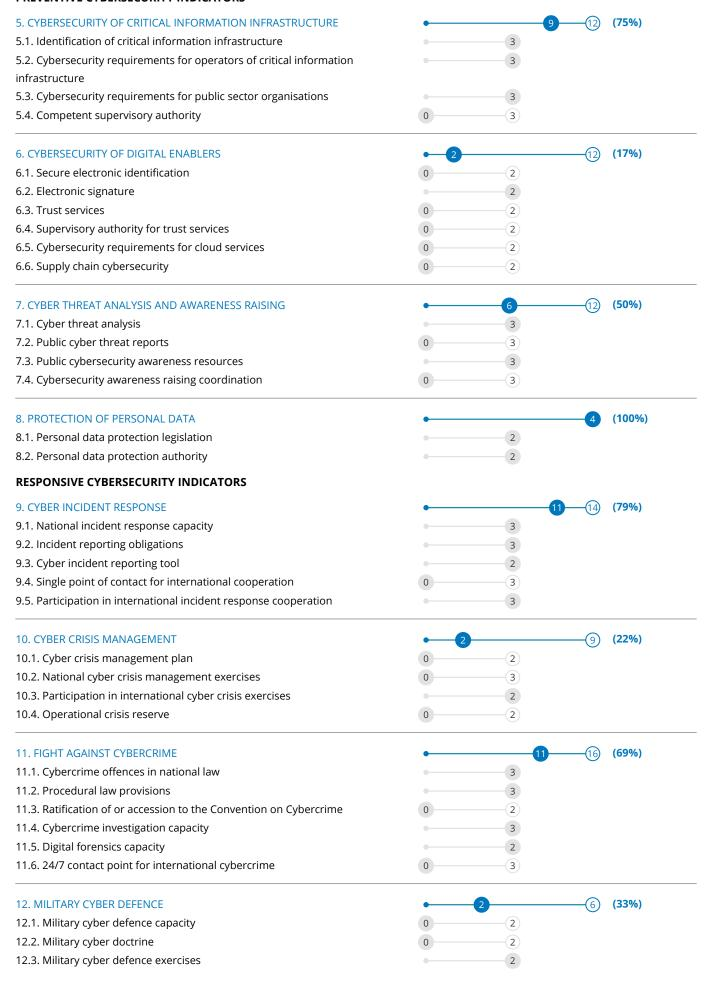
# 1 (10%) 0 2 0 2 0 2 0 3

### 4. CYBERSECURITY RESEARCH AND DEVELOPMENT

- 4.1. Cybersecurity research and development programmes
- 4.2. Cybersecurity doctoral studies



### PREVENTIVE CYBERSECURITY INDICATORS





NCSI is held and developed by e-Governance Academy Foundation Company code: 90007000

Rotermanni 8 10111 Tallinn Estonia P: +372 663 1500 E: ncsi@ega.ee W: www.ega.ee