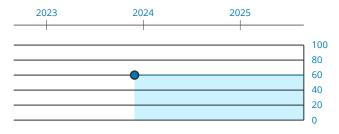


49. China 60.00

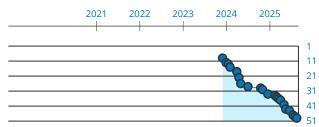
Population 1,410.7 million
Area (km²) 9.6 million
GDP per capita (\$) 24.6 thousand

49thNational Cyber Security Index|||||||||||||||60 %N/AGlobal Cybersecurity Index|||||||||||||||92 %35thE-Government Development Index|||||||||||||||87 %17thNetwork Readiness Index|||||||||||||||69 %

NCSI DEVELOPMENT TIMELINE

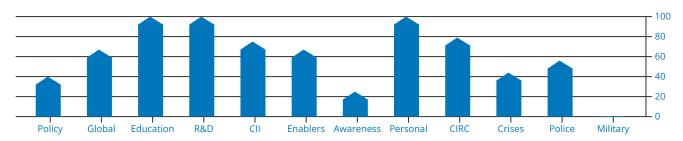






2

NCSI FULFILMENT PERCENTAGE

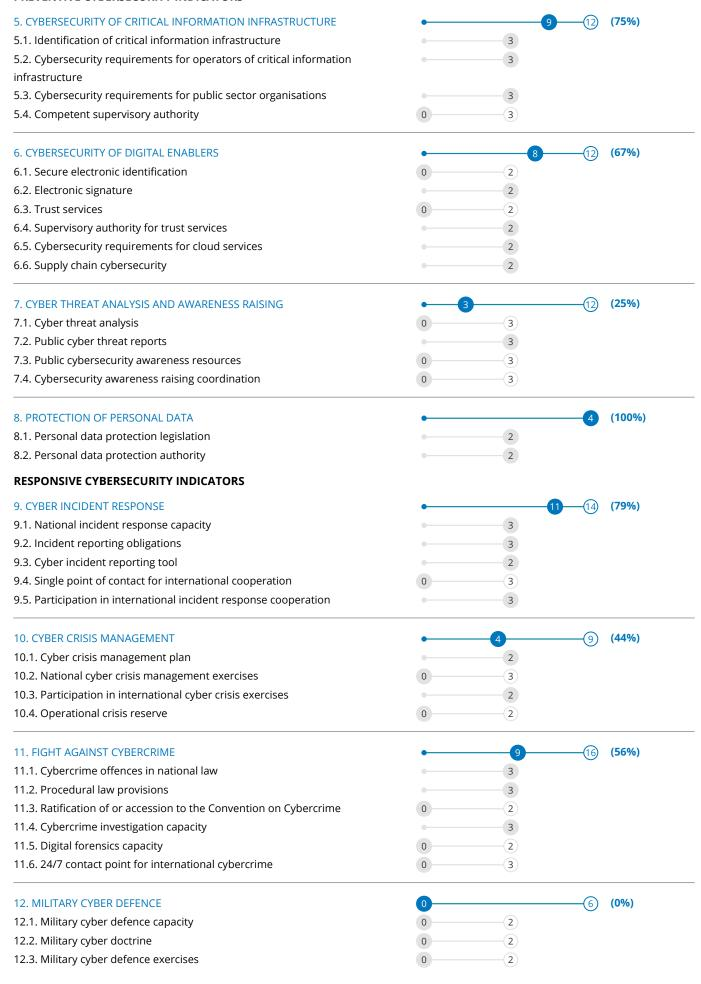


STRATEGIC CYBERSECURITY INDICATORS

4.2. Cybersecurity doctoral studies

1. CYBERSECURITY POLICY	•	6		(40%)
1.1. High-level cybersecurity leadership	•	3		
1.2. Cybersecurity policy development	0	3		
1.3. Cybersecurity policy coordination	0	3		
1.4. National cybersecurity strategy	•	3		
1.5. National cybersecurity strategy action plan	0	3		
2. GLOBAL CYBERSECURITY CONTRIBUTION	•	4	6	(67%)
2.1. Cyber diplomacy engagements	•	3		
2.2. Commitment to international law in cyberspace	•	1		
2.3. Contribution to international capacity building in cybersecurity	0	2		
3. EDUCATION AND PROFESSIONAL DEVELOPMENT	•		10	(100%)
3.1. Cyber safety competencies in primary education	•	2		
3.2. Cyber safety competencies in secondary education	•	2		
3.3. Undergraduate cybersecurity education	•	2		
3.4. Graduate cybersecurity education	•	3		
3.5. Association of cybersecurity professionals	•	1		
4. CYBERSECURITY RESEARCH AND DEVELOPMENT	•		4	(100%)
4.1. Cybersecurity research and development programmes	•	2		

PREVENTIVE CYBERSECURITY INDICATORS





NCSI is held and developed by e-Governance Academy Foundation Company code: 90007000

Rotermanni 8 10111 Tallinn Estonia P: +372 663 1500 E: ncsi@ega.ee W: www.ega.ee